KEDIA ADVISORY

DAILY BULLION REPORT

7 May 2025

- BULLDEX
- GOLD
- SILVER



Kedia Stocks & Commodities Research Pvt. Ltd.



Research Advisory | White Labelling | Digital Marketing

DAILY BULLION UPDATE

T.O

KEDIA ADVISORY

07 May 2025

BULLDEX SNAPSHOT

Ras

Commodity	Expiry	Open	High	Low	Close	% Change
MCXBULLDEX	27-May-25	21990.00	22301.00	21986.00	22262.00	2.80
MCXBULLDEX	25-Jun-25	22150.00	22200.00	22150.00	22185.00	2.83

BULLION SNAPSHOT

Commodity	Expiry	Open	High	Low	Close	% Change
GOLD	5-Jun-25	95200.00	97559.00	95200.00	97491.00	3.00
GOLD	5-Aug-25	96724.00	98204.00	96457.00	98161.00	2.98
GOLDMINI	5-Jun-25	94978.00	97500.00	94978.00	97460.00	2.95
GOLDMINI	4-Jul-25	95800.00	97859.00	95211.00	97792.00	2.92
SILVER	4-Jul-25	95400.00	96888.00	95400.00	96701.00	2.41
SILVER	5-Sep-25	97211.00	98400.00	97211.00	98238.00	2.28
SILVERMINI	30-Jun-25	94650.00	96900.00	94650.00	96732.00	-12.73
SILVERMINI	29-Aug-25	96450.00	98508.00	96450.00	98372.00	-6.87

OPEN INTEREST SNAPSHOT

Commodity	Expiry	% Change	% Oi Change	Oi Status
MCXBULLDEX	27-May-25	2.80	61.82	Fresh Buying
MCXBULLDEX	25-Jun-25	2.83	-60.00	Short Covering
GOLD	5-Jun-25	3.00	2.36	Fresh Buying
GOLD	5-Aug-25	2.98	12.20	Fresh Buying
GOLDMINI	5-Jun-25	2.95	98.97	Fresh Buying
GOLDMINI	4-Jul-25	2.92	-213.85	Short Covering
SILVER	4-Jul-25	2.41	-15.70	Short Covering
SILVER	5-Sep-25	2.28	-4.25	Short Covering
SILVERMINI	30-Jun-25	2.33	-12.73	Short Covering
SILVERMINI	29-Aug-25	2.21	-6.87	Short Covering

INTERNATIONAL BULLION SNAPSHOT

Commodity	Open	High	Low	Close	% Change
Gold \$	3336.39	3435.17	3322.98	3400.89	1.68
Silver \$	32.50	33.29	32.44	33.16	1.59

RATIOS

Ratio	Price	Ratio	Price	Ratio	Price
Gold / Silver Ratio	100.82	Silver / Crudeoil Ratio	19.30	Gold / Copper Ratio	114.54
Gold / Crudeoil Ratio	19.46	Silver / Copper Ratio	113.61	Crudeoil / Copper Ratio	5.89







Important levels for Importers/Exporters

KEDIA ADVISORY

07 May 2025

1.O

Important levels for Jewellery/Bullion Dealers

Raz

W.	Booking Price for Sellers	Booking Price for Buyers		Booking Price for Sellers	Booking Price for Buyers
MCX GOLD	97801.00	97181.00	MCX SILVER	97421.00	95981.00
	98011.00	96971.00		98181.00	95221.00

	Booking Price for Sellers	Booking Price for Buyers
RUPEE	84.81	84.45
KUPEE	85.03	84.23

MA.	Booking Price for Sellers	Booking Price for Buyers		Booking Price for Sellers	Booking Price for Buyers
COMEX	3403.40	3378.10	COMEX	33.45	32.63
GOLD	3416.30	3365.20	SILVER	33.76	32.32

Click here for download Kedia Advisory Special Research Reports







KEDIA ADVISORY

FINE

Technical Snapshot



SELL GOLD JUN @ 97700 SL 98000 TGT 97300-97000. MCX

Observations

OI & Volume

Gold trading range for the day is 94390-99110.

Gold rose as President Donald Trump's new tariff threat spurred demand for safe-haven assets.

President Trump opened a new front in his trade war, saying movies produced outside the U.S. would face a 100% tariff.

Investors are now awaiting the Federal Reserve's policy decision and speeches by several Fed officials due this week.

The U.S. central bank is expected to keep interest rates unchanged, despite continued pressure from President Trump.



GOLD AUG-JUN	670.00
GOLDMINI JUL-JUN	332.00

Commodity	Expiry	Close	R2	R 1	PP	S 1	\$2
GOLD	5-Jun-25	97491.00	99110.00	98300.00	96750.00	95940.00	94390.00
GOLD	5-Aug-25	98161.00	99355.00	98755.00	97605.00	97005.00	95855.00
GOLDMINI	5-Jun-25	97460.00	99165.00	98310.00	96645.00	95790.00	94125.00
GOLDMINI	4-Jul-25	97792.00	99605.00	98700.00	96955.00	96050.00	94305.00
Gold \$		3400.89	3498.19	3449.02	3386.00	3336.83	3273.81

Trading Levels



.....

SILVER 07 May 2025

KEDIA ADVISORY

Technical Snapshot



SELL SILVER JUL @ 97200 SL 98000 TGT 96200-95500. MCX

Observations

Silver trading range for the day is 94840-97820.

Silver surged as persistent trade-related uncertainty boosted renewed demand for safe-haven assets.

US President Donald Trump's stated he has no plans to speak with Chinese President Xi Jinping this week

Fed is expected to leave interest rates unchanged, markets will closely scrutinize Chair Jerome Powell's commentary

Trump announced a new 100% tariff on foreign-produced films and hinted at upcoming levies on pharmaceuticals

OI & Volume



Spread

SILVER SEP-JUL	1537.00
SILVERMINI AUG-JUN	1640.00

Commodity	Expiry	Close	R2	R1	PP	\$1	\$2
SILVER	4-J∪I-25	96701.00	97820.00	97260.00	96330.00	95770.00	94840.00
SILVER	5-Sep-25	98238.00	99140.00	98690.00	97950.00	97500.00	96760.00
SILVERMINI	30-Jun-25	96732.00	98345.00	97540.00	96095.00	95290.00	93845.00
SILVERMINI	29-Aug-25	98372.00	99835.00	99100.00	97775.00	97040.00	95715.00
Silver \$		33.16	33.81	33.49	32.96	32.64	32.11

Trading Levels





KEDIA ADVISORY

Gold rose as President Donald Trump's new tariff threat spurred demand for safe-haven assets. President Trump opened a new front in his trade war, saying movies produced outside the U.S. would face a 100% tariff. Investors are now awaiting the Federal Reserve's policy decision and speeches by several Fed officials due this week.

Asia Gold – India prices swing to premium after 5 months on festive demand, price drop – Gold started trading in premium in India for the first time in five months as demand revived in the world's second-biggest bullion consumer due to a key festival and as prices corrected sharply from last week's record high. Indian dealers started the week by offering a discount up to \$24 an ounce over official domestic prices, but by the end of the week, they were charging a \$3 premium. Last week, they were offering a discount of up to \$80. In top consumer China, dealers charged premiums of \$34-\$48 an ounce over the global benchmark spot price in the first half of the week, compared with premiums of \$44-\$50 last week. In Hong Kong, gold was sold at par to a \$2 premium, while dealers in Singapore charged premiums in the \$2-\$2.50 range. In Japan, bullion was sold at a discount of \$0.25 to a \$0.50 premium.

Share of gold in India's forex reserves doubles in four years, central bank report shows - The share of gold held by India's central bank in its foreign exchange reserves has doubled in the last four years as on March-end, a report by the Reserve Bank of India showed on Monday. In dollar value terms, the share of gold in the total foreign exchange reserves increased to about 11.70% by end-March, from 9.32% as at end-September 2024 and 5.87% as on end-March 2021, the central bank's half year forex reserves report said. As of end-March, the RBI held 879.59 metric tonnes of gold, compared to 854.73 metric tonnes at the end of September. The proportion of gold held domestically rose to 511.99 metric tonnes as of March 31, against 510.46 metric tonnes at September-end, the RBI said. "While 348.62 metric tonnes of gold were kept in safe custody with the Bank of England and the Bank for International Settlements (BIS), 18.98 metric tonnes were held in the form of gold deposits," the report showed. Separately, the ratio of short-term debt to reserves, which was 19.1% at end-September 2024, increased to 22% at end-December, the RBI said. The ratio of volatile capital flows to reserves also increased to 74.3% at end-December 2024 from 67.8% at the end of the prior three months, it added.


Gold Demand Q1 2025: Investment Soars 170% Despite Weak Jewellery and Central Bank Buying - Global gold demand including over-the-counter (OTC) trading rose by 1% year-on-year to 1,206 metric tons in the first quarter of 2025 as investment jumped 170%, the World Gold Council said. Driving up investment demand were massive inflows into physically backed gold exchange-traded funds and 14% growth in demand for gold bars in the first quarter. That offset a 32% slump in demand for coins. However, bar and coin investment in China rose 12% to 124.2 tons, the highest level since the second quarter of 2013's record high, said the WGC. Amid high prices, global gold jewellery consumption, fell 21% to 380.3 tons, the lowest level since the 2020 pandemic. Central banks, another major source of gold demand, cut purchases by 21% to 243.7 tons in the first quarter, the WGC calculated, based on reported purchases and an estimate of unreported buying.

India Gold Trend 2025: Jewellery Demand Hits 15-Year Low as Investment Share Peaks - Share of investment demand in India's total gold consumption will likely rise in 2025, as the price rally curtails jewellery demand but lures investors trying to diversify their portfolios amid geopolitical tensions, the World Gold Council (WGC) said. The country's jewellery demand in the January-March quarter fell 25% from a year ago to 71.4 metric tons, the lowest for that period since 2009. In contrast, investment demand experienced a 7% rise to 46.7 tons, the WGC said in a report. Share of investment demand in total gold demand surged to 39.5% in the first quarter of 2025, the highest in more than a decade, the WGC data showed.



NEWS

07 May 2025



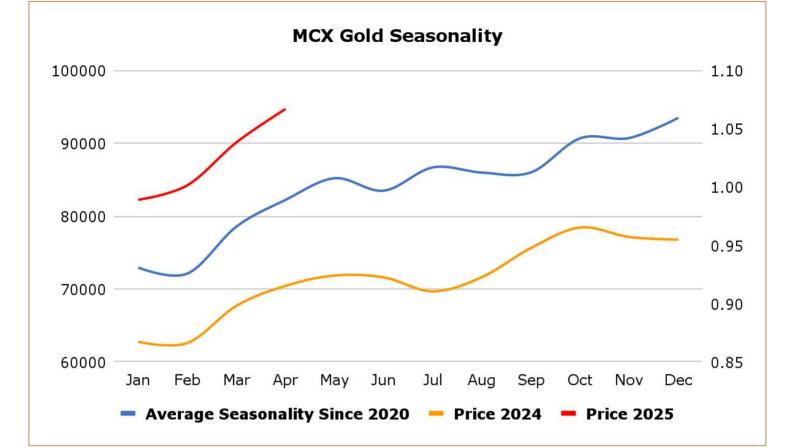


Page No. 6

/kediaadvisory

SEASONALITY 07 May 2025

KEDIA ADVISORY





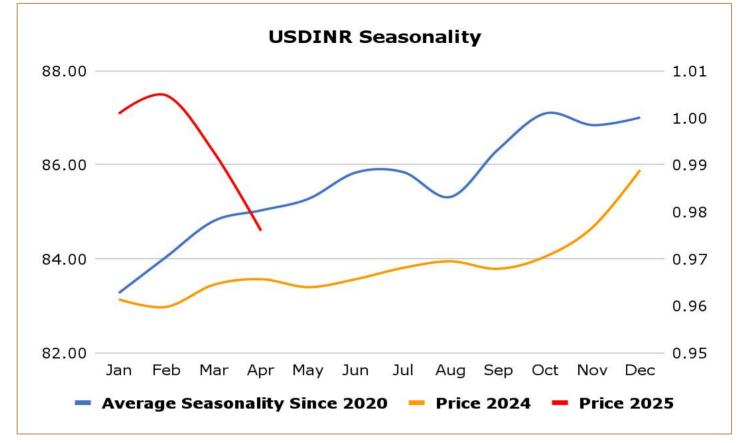
@kediaadvisory

USDINR Seasonality & Economical Data

KEDIA ADVISORY

8

07 May 2025



Weekly Economic Data

Date	Curr.	Data	Date	Curr.	Data
May 5	EUR	Sentix Investor Confidence	May 7	EUR	French Trade Balance
May 5	USD	Final Services PMI	May 7	EUR	Italian Retail Sales m/m
May 5	USD	ISM Services PMI	May 7	EUR	Retail Sales m/m
May 6	EUR	French Industrial Production m/m	May 7	USD	Crude Oil Inventories
May 6	EUR	Spanish Unemployment Change	May 7	USD	Federal Funds Rate
May 6	EUR	Spanish Services PMI	May 8	USD	Consumer Credit m/m
May 6	EUR	Italian Services PMI	May 8	EUR	German Industrial Production r
May 6	EUR	French Final Services PMI	May 8	EUR	German Trade Balance
May 6	EUR	German Final Services PMI	May 8	USD	Unemployment Claims
May 6	EUR	Final Services PMI	May 8	USD	Prelim Nonfarm Productivity q/
May 6	EUR	PPI m/m	May 8	USD	Prelim Unit Labor Costs q/q
May 6	USD	Trade Balance	May 8	USD	Final Wholesale Inventories m/
May 7	USD	API Weekly Statistical Bulletin	May 8	USD	Natural Gas Storage



Page No. 8



DISCLAIMER

This Report is prepared and distributed by Kedia Stocks & Commodities Research Pvt Ltd. Our SEBI REGISTRATION NUMBER - INH000006156. for information purposes only. The recommendations, if any, made herein are expressions of views and/or opinions and should not be deemed or construed to be neither advice for the purpose of purchase or sale through KSCRPL nor any solicitation or offering of any investment /trading opportunity. These information/opinions/ views are not meant to serve as a professional investment guide for the readers. No action is solicited based upon the information provided herein. Recipients of this Report should rely on information/data arising out of their own investigations. Readers are advised to seek independent professional advice and arrive at an informed trading/investment decision before executing any trades or making any investments. This Report has been prepared on the basis of publicly available information, internally developed data and other sources believed by KSCRPL to be reliable. KSCRPL or its directors, employees, affiliates or representatives do not assume any responsibility for or warrant the accuracy, completeness, adequacy and reliability of such information/opinions/ views. While due care has been taken to ensure that the disclosures and opinions given are fair and reasonable, none of the directors, employees, affiliates or representatives of KSCRPL shall be liable for any direct, indirect, special, incidental, consequential, punitive or exemplary damages, including lost profits arising in any way whatsoever from the information/opinions/views contained in this Report. The possession, circulation and/or distribution of this Report may be restricted or regulated in certain jurisdictions by appropriate laws. No action has been or will be taken by KSCRPL in any jurisdiction (other than India), where any action for such purpose (s) is required. Accordingly, this Report shall not be possessed, circulated and/ or distributed in any such country or jurisdiction unless such action is in compliance with all applicable laws and regulations of such country or jurisdiction. KSCRPL requires such a recipient to inform himself about and to observe any restrictions at his own expense, without any liability to KSCRPL. Any dispute arising out of this Report shall be subject to the exclusive jurisdiction of the Courts in India.

KEDIA ADVISORY

KEDIA STOCKS & COMMODITIES RESEARCH PVT LTD

Mumbai, India SEBI REGISTRATION NUMBER - INH000006156 For more details, please contact: +91 93234 06035 / 96195 51022 Email: info@kediaadvisory.com

Regd.Off.: 1, 2, 3 & 4, 1st Floor, Tulip Bldg, Flower Valley Complex, Khadakpada Circle, Kalyan-(W), Mumbai-421301